September 13, 2021 Downtown Partnership







Downtown

Development

Authority

Economic Vitality and Development

Project Investment Business Attraction and Retention

Downtown Partnership 501c4

Advocacy and Unified Voice

Community Education Advocacy and Outreach Brand Management Membership Downtown Ventures 501c3

Urban Engagement Programs

Art on the Streets Creative District Special Events

Business Improvement District

Pedestrian and Consumer Experience

> Beautification Safety Marketing

#### TOTAL INVESTMENT: \$1,719,048,735\*

18 percent growth in investment year over year

\*2013-2020

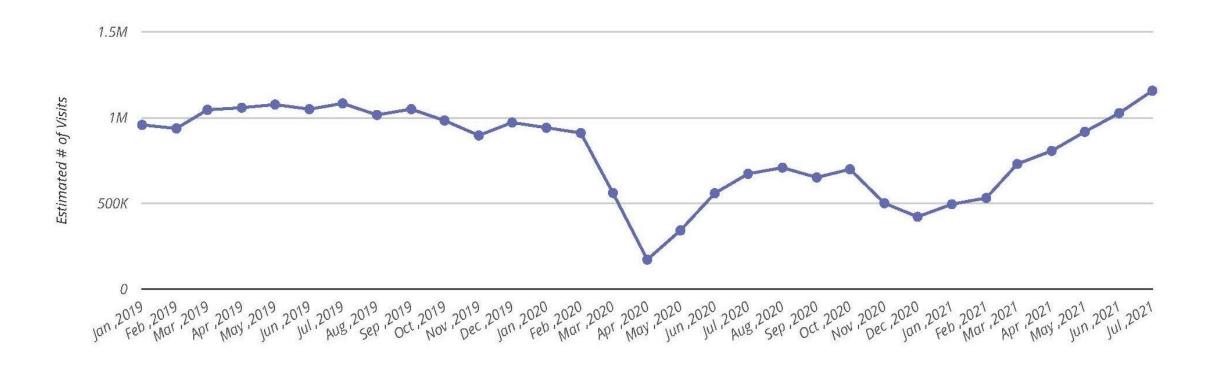
\$633,481,325 \$312,108,949 \$773,458,461

Completed Under construction Announced

# Development & Investment

#### **Visits Trend**

Downtown Development Authority - Colorado Springs, CO / Colorado Springs

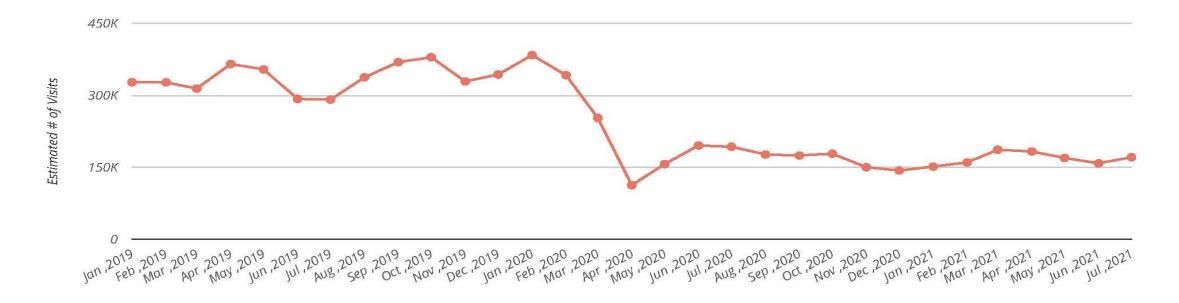


Est. # of Visits | Jan 1, 2019 - Aug 30, 2021 Data provided by Placer Labs Inc. (www.placer.ai)



#### **Visits Trend**

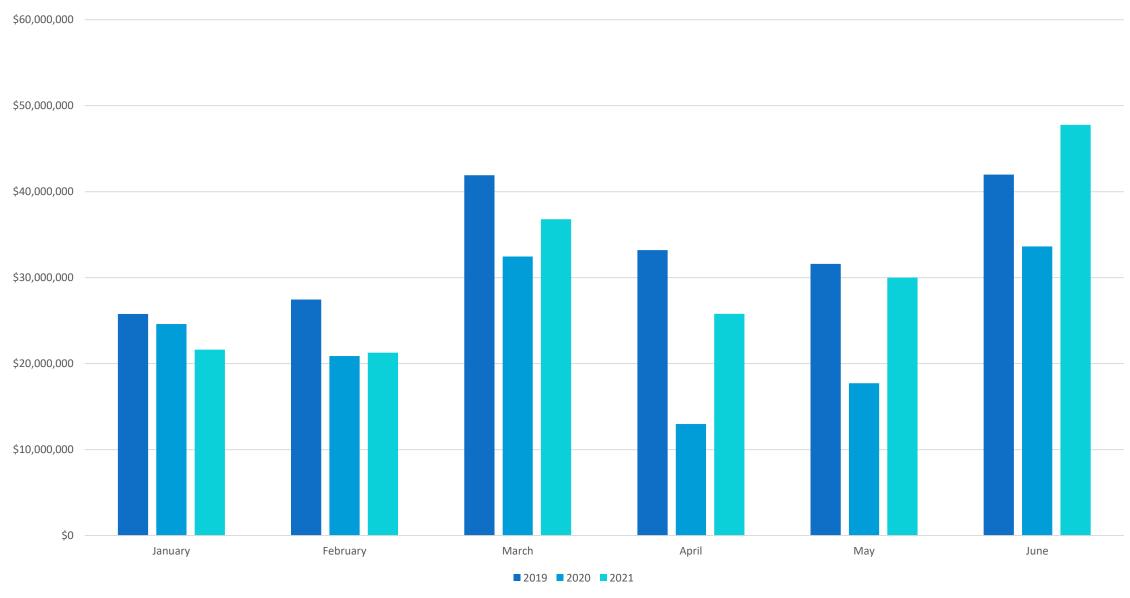
Downtown Development Authority - Colorado Springs, CO / Colorado Springs



Est. # of Visits | Jan 1, 2019 - Aug 30, 2021 | Employees Data provided by Placer Labs Inc. (www.placer.ai)



### **Gross Sales, DDA**



## 28 new storefront businesses











# On track for 3,190 units completed, under construction or breaking ground by 2022

- 2,847 within DDA boundaries (89 percent)
- 1,788 supported by TIF or grant or eligible/pursuing (60 percent)
- Barely 4 percent of units are ownership
- Nearly 1,000 units over seven projects enabled through Utilities Reliability Program



#### **Completed: 777 units**

- 434 in DDA
- 425 with TIF/grant
- 34 percent low income or attainable

# Under construction or breaking ground this year: 1,349

- 1,349 in DDA
- 923 with TIF/grant
- 13 percent low income or attainable

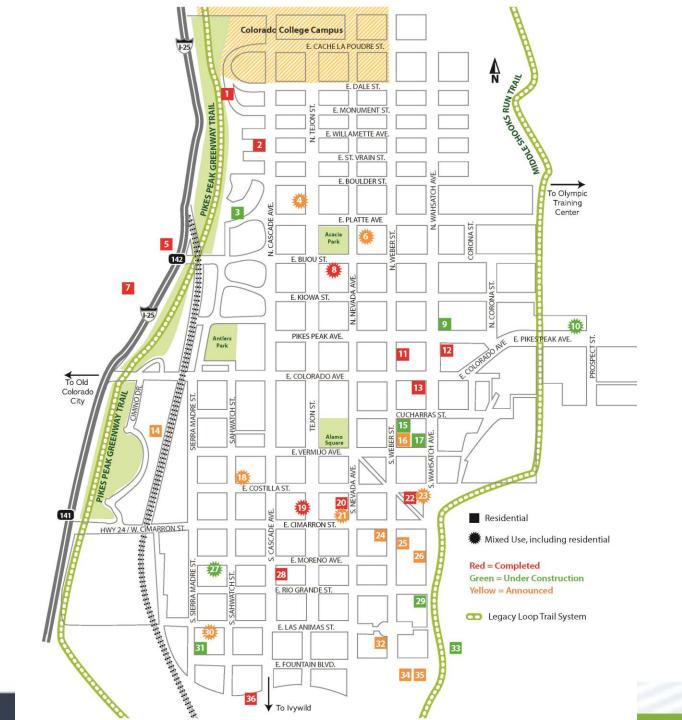


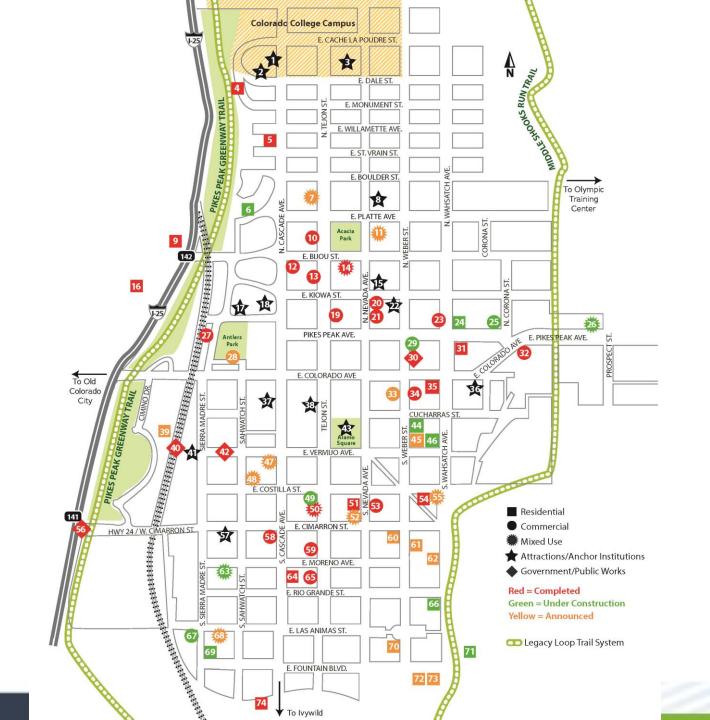
#### Breaking ground next year: 1,064

- 1,064 in DDA
- 428 with TIF/grant
- 143 eligible for TIF/grant
- 16 percent low income or attainable

#### Announced/planned: 1,927-plus

- 1,364 in DDA
- At least 400 eligible for TIF/grant
- 34 percent low income or attainable









# Current and future focus

- Connectivity: Pedestrian safety, micromobility (bike share, scooters), shuttle, wayfinding, lighting
- Growing visitorship: Trash, restrooms
- Small business resilience
- Resident needs: Dog park, amenities
- Changing office market, work styles
- Aging public realm

## International Downtown Association Awards







