#### Scheels Credit PIF Agreement

Colorado Springs City Council Work Session February 25, 2019 Bob Cope Economic Development Officer








# Background



#### SCHEELS All Sports, Inc.

- Founded in 1902
- Employee owned privately held
- 27 locations
- 6,000 employees
- Headquartered Fargo, ND





# Background





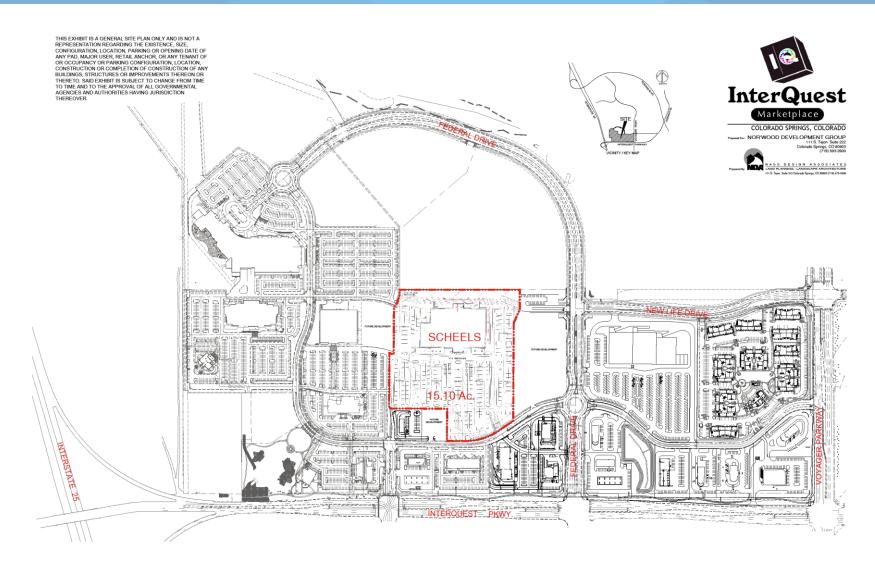
- Proposing new 220,000 sq. ft. store in Colorado Springs
- \$84 million investment in land, building, furniture, fixtures and equipment
- 400 new jobs
- Average Salary \$46,250
- \$60 million estimated annual sales
- 40% 50% of sales from outside of trade area





# Proposed Location NEC Interquest & I-25











Executive Branch proposal:

1. Ordinance providing for a temporary (1%) reduction in city sales tax in a defined geographic area. Twenty five years.



Executive Branch proposal (cont.):

2. Credit PIF Agreement providing for a Public Improvement Fee (1%). Twenty five years.



Executive Branch proposal (cont.):

Together, Ordinance & Credit PIF Agreement create a mechanism commonly known as a "Credit PIF".





## **Economic Impacts**



Construction (Temporary) Jobs	Jobs	Average Wage
Direct	609	\$50,051
Indirect/Induced	307	\$50,343
<b>Total Construction (Temporary) Jobs</b>	916	\$50,149


Permanent Jobs	Jobs	Average Wage
Direct	400	\$46,500
Indirect/Induced	145	\$42,118
<b>Total Permanent Jobs</b>	545	\$45,334

### Economic Impacts COLORADO



<b>Economic Impact</b>	25 Years	Average Annual
Construction Impact	\$56,629,232	\$2,265,169
Permanent Impact	\$1,459,172,897	\$58,366,916
Total Economic Impact	\$1,515,802,129	\$60,632,085







#### **Credit PIF Amount**

Public Improvement Fee (Credit PIF) Amount	25 Years	Average Annual
Credit PIF 1%	\$16,184,079	\$647,363





#### City Net Revenue -No Sunset



City Revenue Source	25 Years	Average Annual
New Retail 1%*	\$16,184,079	\$647,363
New Retail 1.12%	\$18,126,169	\$725,047
Construction Materials 2%*	\$736,900	\$29,476
Construction Materials 1.12%	\$412,664	\$16,507
Construction Jobs 2%*	\$124,001	\$4,960
Construction Jobs 1.12%	\$138,880	\$5,555
Permanent Jobs 2%*	\$3,134,154	\$125,366
Permanent Jobs 1.12%	\$1,755,127	\$70,205
Total Net City Revenue	\$40,611,974	\$1,624,479
General Fund Portion*	\$20,179,134	\$807,165

# City Net Revenue - With Sunset



City Revenue Source	25 Years	Average Annual
New Retail 1%*	\$16,184,079	\$647,363
New Retail 1.12%	\$6,842,753	\$273,710
Construction Materials 2%*	\$736,900	\$29,476
Construction Materials 1.12%	\$412,664	\$16,507
Construction Jobs 2%*	\$124,001	\$4,960
Construction Jobs 1.12%	\$138,880	\$5,555
Permanent Jobs 2%*	\$3,134,154	\$125,366
Permanent Jobs 1.12%	\$663,507	\$26,540
Total Net City Revenue	\$28,236,938	\$1,129,478
General Fund Portion*	\$20,179,134	\$807,165

# City Net Revenue - PPRTA



20

PPRTA (Estimated Revenue 70% City)	25 Years	Average Annual
Total Received -No Sunset (\$18,243,607)	\$12,770,525	\$510,821
PPRTA (Estimated Revenue 70% City)	25 Years	Average Annual
Total Received -Sunset (\$3,853,132)	\$2,697,193	\$107,888
TOTAL CITY REVENUE	25 Years	Average Annual
TOTAL CITT NEVEROL	23 icuis	Average Annaar
No Sunset	\$53,382,499	\$2,135,300
With Sunset	\$30,934,131	\$1,237,365



#### Summary

#### Approval results in:

- A unique and extraordinary retail venue and experience for our citizens
- 545 new permanent jobs
- \$1.5 billion economic impact over 25 years (\$60 million annually)
- Estimated \$53 million in net new City tax revenue over 25 years (\$2.1 million annually)
- Stems sales tax leakage
- Attracts sales tax surplus



#### Questions?

